Toledo-Lucas County Health Department: An Overview of Funding, Composition, and Programmatic Value





Karim Baroudi, MPH, REHS Health Commissioner Toledo City Council Parks, Education, Recreation & Health Committee December 9th, 2024

Shannon M. Jones, MBA, MPH Deputy Health Commissioner

History of TLCHD

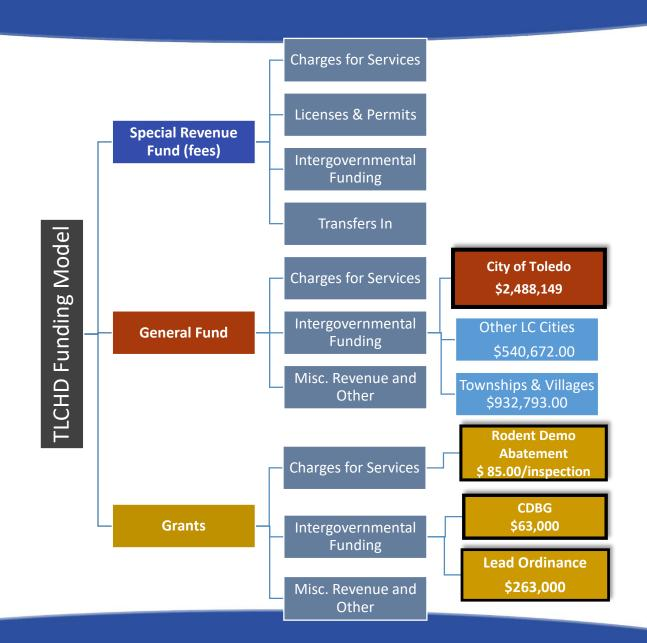
- City of Toledo Health Department
- Merger
 - Regional Combined Health District → TLCHD
- District Advisory Council
 - 12 member board provides governance oversight of the Health Department
 - The Mayor, with the approval of CC, appoints 4 members* to represent the City of Toledo.



Floor plans for the Toledo Health Department building, 1954. From the Toledo-Lucas County Health ANNUAL REPORT BOARD OF HEALTH CITY OF TOLEDO, O. Annual report of the Toledo Board of Health, 1880. The new Toledo Health Department building, 1954. From the Toledo-Lucas County Health Department.

^{*}Four (4) year terms, with a three (3) term limit

Funding Structure





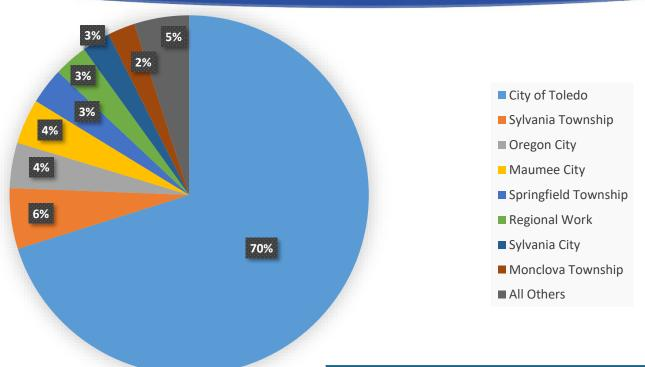
Governmental Shares include all political subdivisions in Lucas County.

- Cities, townships, and villages
- City of Toledo population \$\bullet\$ 6.44 %
 (2020 census)

To	oledo-Lucas County Health Departmen
	Shares of Governmental Agencies
	For The Fiscal Year 2025

	For The Fiscal Year 2025						
ACENCY	2024		2025	6% Operating		2025	
AGENCY	ACTUAL	Population %	2025 Reallocation	%	Expenses	2025 ACTUAL	
City of Toledo	\$2,588,128.38		\$2,347,309.91	62.81%	140,838.59	2,488,148.50	62.81%
City of Oregon	\$160,707.26		\$172,882.42	4.63%		183,255.37	4.63%
City of Maumee	\$142,020.21		\$120,419.75		7,225.19	127,644.94	3.22%
City of Sylvania	\$125,202.21		\$164,745.24			174,629.95	4.41%
Lucas County	\$65,404.11		\$0.00	0.00%	-	-	0.00%
Waterville	\$31,712.92	0.85%	\$52,020.71	1.39%	3,121.24	55,141.95	1.39%
TOTAL CITIES & (\$3,113,175.09	83.30%	\$2,857,378.03	76.45%	171,442.68	3,028,820.71	76.45%
Townships							
Harding	\$4,255.79	0.11%	\$6,291.36	0.17%	377.48	6,668.84	0.17%
Jerusalem	\$15,768.47	0.42%	\$25,087.45	0.67%	1,505.25	26,592.70	0.67%
Monclova	\$106,268.74	2.84%	\$128,487.60	3.44%	7,709.26	136,196.86	3.44%
Providence	\$17,811.08	0.48%	\$29,273.02	0.78%	1,756.38	31,029.40	0.78%
Richfield	\$9,431.71	0.25%	\$11,265.52	0.30%	675.93	11,941.45	0.30%
Spencer	\$9,279.99	0.25%	\$15,130.46	0.40%	907.83	16,038.29	0.40%
Springfield	\$132,096.07	3.53%	\$217,831.84	5.83%	13,069.91	230,901.75	5.83%
Swanton	\$15,389.44	0.41%	\$22,756.35	0.61%	1,365.38	24,121.73	0.61%
Sylvania	\$211,794.52	5.67%	\$274,428.09	7.34%	16,465.69	290,893.78	7.34%
Washington	\$9,881.67	0.26%	\$26,473.97	0.71%	1,588.44	28,062.41	0.71%
Waterville	\$13,010.82	0.35%	\$17,591.55	0.47%	1,055.49	18,647.04	0.47%
TOTAL TOWNSHI	\$544,988.30	14.58%	\$774,617.21	20.73%	46,477.03	821,094.24	20.73%
Villages							
Berkey	\$1,822.92	0.05%	\$2,383.09	0.06%	142.99	2,526.08	0.06%
Harbor View	\$169.96	0.00%	\$771.25	0.02%	46.28	817.53	0.02%
Holland	\$13,465.00	0.36%	\$15,771.73	0.42%	946.30	16,718.03	0.42%
Ottawa Hills	\$39,016.12	1.04%	\$41,509.12	1.11%	2,490.55	43,999.67	1.11%
Swanton	\$976.42	0.03%	\$1,698.49	0.05%	101.91	1,800.40	0.05%
Waterville	\$0.00	0.00%	\$0.00	0.00%	-	-	0.00%
Whitehouse	\$23,757.38	0.64%	\$43,242.27	1.16%	2,594.54	45,836.81	1.16%
TOTAL VILLAGES	\$79,207.80	2.12%	\$105,375.95	2.82%	6,322.56	111,698.51	2.82%
GRAND TOTAL	\$ 3.737.371.19	100.00%	\$ 3.737.371.19	100.00%	224.242.27	3.961.613.46	100.00% I. Stay healthy.

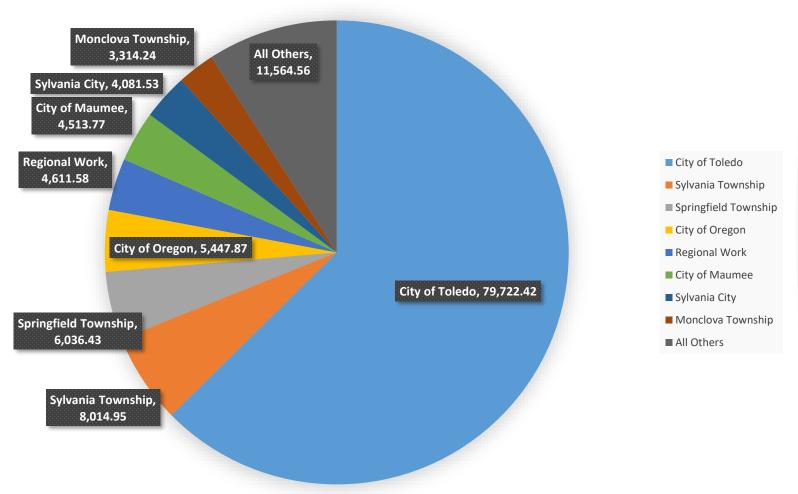
Staff Hours by Jurisdiction



Total Staff Hours Across Jurisdictions			
City of Toledo	92,567.18		
Sylvania Township	7,214.46		
Oregon City	5,391.54		
Maumee City	5,340.74		
Springfield Township	4,298.40		
Regional Work	4,023.03		
Sylvania City	3,356.48		
Monclova Township	3,249.48		
All Others	6,529.37		

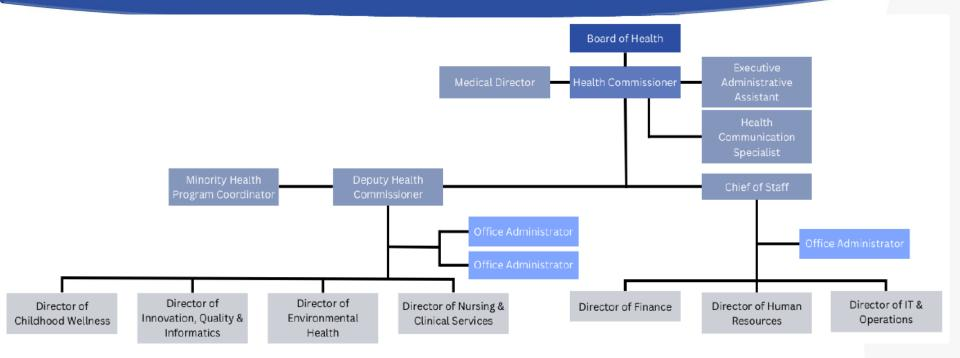


Programmatic Hours by Jurisdiction





TLCHD Overview

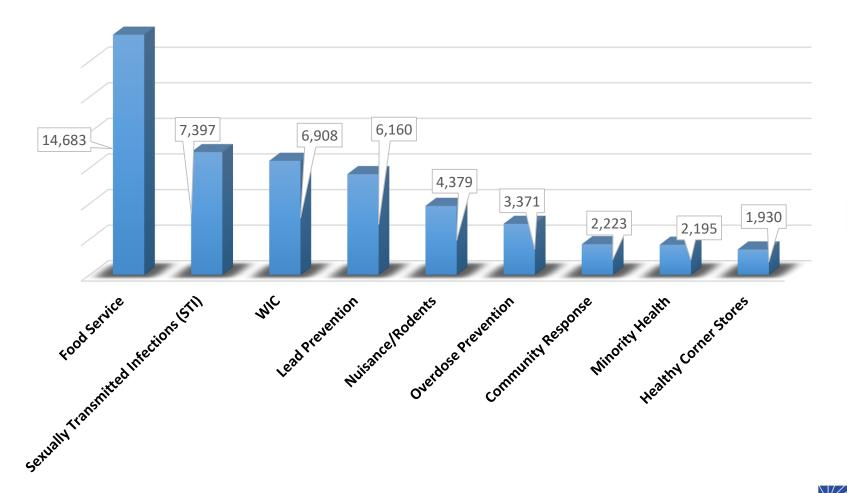


125 Employees

- Downtown
- Western Lucas County (WIC)



Toledo's Top 10





Notable Achievements

Women, Infants, and Children (WIC)

- 50th Year
- Highest number of participants ever
- Mothers enrolled in WIC are 2.3x less likely to experience fetal death than those who didn't utilize the program.



	2023	2022	2021
Average Monthly Participants	9,314	8,743	8,682
Ounces of Donated Breastmilk Received, Stored, then Shipped to Ohio Mother's Milk Bank	20,197	31,747	-
WIC Lactation Consultations	2,385	2,666	1,872

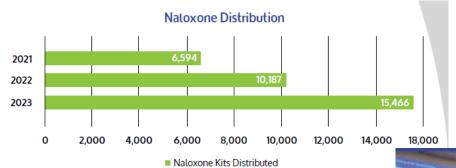




Notable Achievements

Overdose Prevention

- Awarded Urban Syringe Service Program of the Year
- ~3,000 % increase in NOSS visits





Chalk the Walk

In observance of International Overdose Awareness Day, Chalk the Walk welcomed community members to honor those who have lost their lives to opioid and other drug-related overdoses.

Our Overdose Prevention team performed 166 detailed community trainings and 105 street outreach events.



Achievements cont.

Household Sewage Treatment Systems

- Awarded >\$150,000 in grant funds to assist with the repair or replacement of household septic systems.
- 7 properties had systems replaced in the City of Toledo, Jerusalem, Providence, Richfield, and Spencer Townships.



2,560 Licensed Facilities 260 Licensed Mobile Food Operators

✓ Mobile Food Truck Roundup

✓ Point Place/Shoreland Tornado

Food Safety & Illness Reporting Tool •



Achievements cont.

Traffic Safety



Buckle Up Batter Up along with Ohio State Highway Patrol and the Toledo Mud Hens, honored more than 20 people who were Saved by the Belt in local crashes.

Work Zone Awareness Week

Childhood Wellness



Instituted the County's first stock albuterol program in Washington Local and Toledo Public School Districts.

Toledo Youth Summer Showcase, fitted 30 children with

bike helmets.





Food Safety Program

- Food Service Operations
- Retail Food Establishments
- Temporary Food Service Operations
- Food Vending Machines
- Micro Markets
- Mobile Food Operations



260 Total Number of Licensed Mobile Food Operations

342 Total Number of Mobile Food Inspections Completed

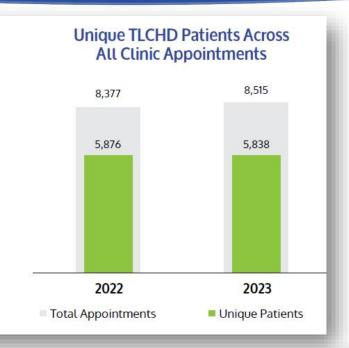
Total Number of Standard Inspections Completed


1,689 Total Number of Critical Control
Point Inspections Completed

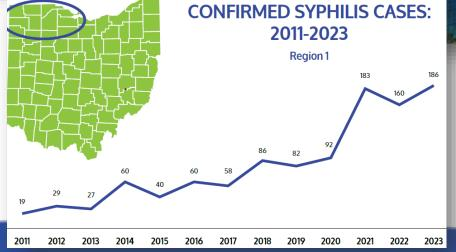


STI Testing & Treatment











Lead Prevention Program

Childhood Lead Poisoning Prevention Program



143 3.5-9 Cases Received and Completed (since July 1, 2023)

34 Risks Assessments Completed

18 Lead Clearances Completed (from 10+ cases when lead abatement completed)



A new law was enacted July 1, 2023 to manage lead poisoning cases for children, age birth to 6 years old, with a blood level over 3.5 micrograms per deciliter. TLCHD's Lead Program is alerted when a child is identified to have an elevated blood lead level. **No amount of lead in the blood is safe.**



City of Toledo Lead Ordinance

942 Lead Safe Certificates Issued in 2023



General Nuisances

Top Nuisance Complaints

- Rodent/CDBG
- Unsanitary Conditions
- Demolition
- Pest/Vermin
- Housing (trash)

Ashland Manor

- Complaint inspections/site visits
- Accompanied HUD and TOL inspectors on Jan 31, 2024
- Rental Inspection Task Force
- TOL Leaders/HUD Housing Conditions Meetings
- Total staff: Deputy HC, Director, Supervisor,
 Registered Environmental Health Specialist (2)







Rodent Control Program

TLCHD aims to control the spread of disease by limiting the growth of rodent populations and correct conditions contributing to rodent breeding.

Rodent Control



- Conduct field inspections
- Issue orders to abate conditions that are conducive to rodent proliferation
- Bait public areas
- Provide education on methods of rodent control and pesticide application







Body Art Inspections

Body Art includes tattooing and body piercing.


Body Art



59 Standard Inspections44 Licensed Establishments1 Body Art Complaint Inspection

We ensure the safety of the public by routinely conducting inspections :

- record-keeping
- sanitation requirements
- overall maintenance of the facility





Emergency Preparedness/Community Response

Preparedness & Response: Cross collaboration with EMA and hospitals to develop and exercise plans for public health emergencies.

Support: Communication and resource sharing between local agencies.

Point of Distribution Operations: Plan and coordinate large scale medication or vaccine distribution efforts.











Local Office on Minority Health

Asset Mapping/Gap Analysis surrounding health services:

- Infant mortality
- Burden of illness
- **Culturally Competent Care**



Collaboration to bring resources to the minority population and marginalized communities:

- Winter Clothing Giveaway
- **Health Literacy Training**
- Asthma Education/Listening Sessions



Current local office initiatives:

- Substance abuse awareness/stigmatization among the AA community
- Chronic Lung diseases such as asthma
- **Infant Mortality**
- Physical Activity/Nutrition-Minority Health Month





Creating Healthy Communities

Exercise Equipment- Uptown Green Park

- 2-person accessible vertical press
- Upright bike with resistance
- 2-person ski
- Water filling station





Active Transportation Plan Adoption (2023)

- Partnership with Toledo's Vision Zero
- Safe Routes to School
- Walk/Bike to School Day events
- Bike Safety/Fix-it Events
- Pop-up Farmers' Market events at Friendship
 Park Community Center
- Client Choice Food Pantry- Caldwell Center
- Bike fix-it station at Chessie Circle Trail collaboration with COT Parks and Rec.



Healthy Food Small Market Pilot Program



This program provides 6 stores up to \$20,000 of funding for healthy food, marketing, and equipment.

Who is eligible?

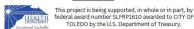
Stores less than 5000 sqft Accepts SNAP

Current TLCHD Retail Food Establishment License City of Toledo Convenience Store License (if applicable) Not part of a chain, franchise, or gas station City of Toledo zip codes:

43604	43608	43613
43605	43609	43614
43606	43610	43615
43607	43611	43620
	42612	.5020

To see if your store qualifies and to apply, visit lucascountyhealth.com or







 Six neighborhood corner stores in the following zip codes: 43606,43607,43608,40612,43614,43615

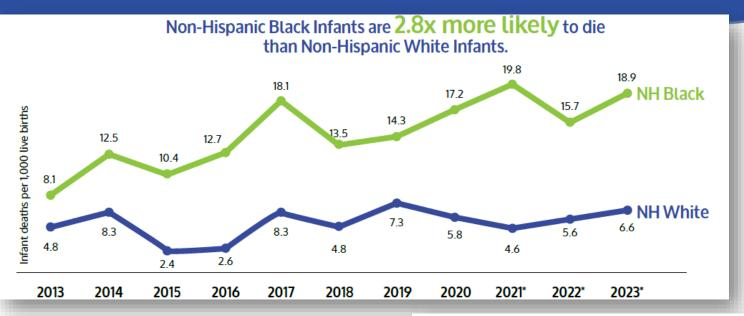
Next Steps:


- Contract executions
- Survey-Healthy Foods wanted in-store
- Plan creation with stores and produce distribution
- Large equipment purchases
- Timeline for food demos, nutrition education, marketing, and outreach activities.





Infant Mortality

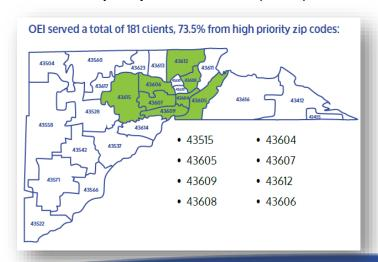






Combating Infant Mortality

- Women, Infant, and Children (WIC)
 - Breastfeeding Support
- Healthy Start
 - Getting-to-1 Coalition
- Cribs 4 Kids/Safe Sleep Education
- Ohio Equity Initiative (OEI)







Participants	2023	2022
Pregnant Women	198	133
Infants 0–11 Months	180	199
Children 12–17 Months	71	55
Non-Pregnant Women	184	194
Men	79	94
Total	712	675



Complex Medical Health (CMH) Program

- CMH links families of special healthcare needs to a network of quality providers and helps families obtain payments for services their child needs, through:
 - Diagnostic
 - Treatment
 - Service Coordination
- Eligible children:
 - Age 0-25
 - · Permanent resident of Ohio
 - Have or may have a chronic medical condition

Families Assisted	Total
2021	2,349
2022	2,591
2023	2,718

Eligible Conditions:

- AIDS
- Cancer
- CP
- Cleft lip/palate
- Cystic Fibrosis
- Diabetes
- Scoliosis
- Hemophilia
- Hearing Loss
- Juvenile arthritis
- Metabolic Disorders
- Severe vision disorders
- Spina bifida
- Congenital heart disease
- Chronic lung disease





TLCHD Community Partners

Ability Center ABLE

America Heart Association

Anthem BCBS

Believe Center

Bon Secours Mercy Healthy

Bowling Green State University

Brightside Academy - Health Services Advisory Board

Brothers United

Buckeye Health Plan

CareSource

City of Toledo

Compassion Healthcare

Doula Xperience

Equitas

Fair Housing

Family House Homeless Shelter

Health Partners of NW OH

Help Me Grow

Hospital Council of Northwest Ohio

Humana

Jewish Federation of Toledo

Lourdes University

Lucas County Board of Developmental Disabilities

Lucas County Children's Services

Lucas County Metropolitan Housing

Mental Health & Recovery Services Board of Lucas County

Mercy College of Nursing Mercy Health

Metroparks Toledo

National Healthy Start

Nationwide Children's Hospital

Neighborhood Health Association

NW Ohio Pathways HUB Advisory Committee

Ohio Healthy Start Sites

Ohio Unity Coalition

OSU Extension

Pathways Inc.

Pregnancy Center

ProMedica

Queens Village Toledo

Ryan White Program-UTMC

Salvation Army of NW Ohio

Solace Health & Wellness

Tiny Hearts Remembered

TMACOG

Toledo Bikes

Toledo City Parks

Toledo Community Foundation

Toledo Northwestern Ohio Food Bank

Toledo Public Schools

University of Toledo

University of Toledo Medical Center

Washington Local Schools

We Are Traffic

YMCA/YWCA



Questions?

Thank you!

Karim Baroudi, MPH, REHS
Health Commissioner

Shannon M. Jones, MBA, MPHDeputy Health Commissioner

