

LED Replacements: Efficacy for Toledo's Streetlamps

Paul R. Berger Department of Electrical and Computer Engineering Department of Physics The Ohio State University Columbus OH, USA 43210



Current Landscape of Street lighting

Sodium Lamp

High lumen output at high efficiency (1920 - Today)



Advantages:

- -Good efficiency (lumens per watt)
- -Smaller size than LPS or fluorescent, the HPS fits into many fixture types
- -Can be retrofitted into older Mercury Vapor fixtures
- -Better bulb life than LPS lamps

Disadvantages:

- Worst color rendering of any lamp
- <u>Sodium is a hazardous material which can combust when exposed to air (such as if the bulb is broken in the trash)</u>
- <u>Requires a lossy ballast (inefficient) that operates a low arc voltage of 52-100V. This reduces the actual efficiency of the lamp when you count the whole system together.</u>

High Pressure Sodium Lamp (HPS Lamp)



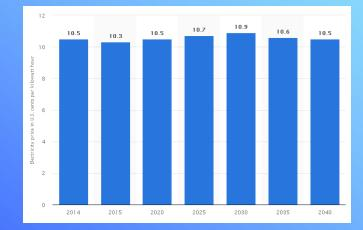
http://www.edisontech center.org/SodiumLa mps.html

Statistics:

CRI 20-30 80-140 lumens per watt Bulb Life: 24,000 hrs (8 yrs @ 8 hrs/night)

Cost of Energy Forecast

Projection of average end-use electricity price in the U.S. from 2014 to 2040 (in U.S. cents per kilowatt hour)

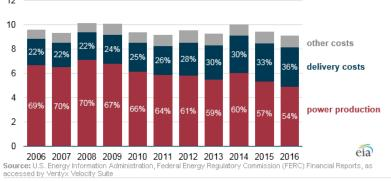


SEPTEMBER 7, 2017

H

VERSIT

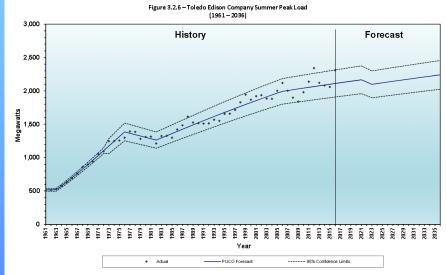
Electricity prices reflect rising delivery costs, declining power production costs



Federal Energy Regulatory Commission-regulated utility spending cents per kilowatthour (\$2016) 12 https://www.statista.com/statistics/630136/projectio n-of-electricity-prices-in-the-us/

Ohio Long-Term Forecast of Energy Requirements 2017-2036 A report by the staff of the Public Utilities Commission of Ohio May 7, 2018

Toledo Edison Forecast



Source: PUCO, Office of the Federal Energy Advocate

Source:

Data: USDOE-EIA; PUCO, Office of the Federal Energy Advocate Forecast: PUCO, Office of the Federal Energy Advocate.

https://www.eia.gov/todayinenergy/detail.php?id=32812



LED Market Growing



EXCLUSIVE FEATURES

LATEST NEWS

LED Lighting Market to Grow to \$70 Billion

July 10, 2018





NEW YORK, July 09, 2018 (GLOBE NEWSWIRE) — According to the market research report published by P&S Market Research, the global LED lighting market size is projected to cross \$70.2 billion by 2023, growing at a CAGR of 12.6% between 2017-2023. The growing adoption of energy efficient lighting solutions, across the globe is one of the primary factors attributing to the growth of worldwide LED lighting industry. The increased investment in

infrastructure enhancement, along with continuous price erosion of LED lighting solutions is driving the growth of the market. Apart from this, increase in demand of LED for various applications of general lighting have also benefited the penetration of LEDs in recent years.

The adoption of LEDs is continuously increasing in the residential, commercial and industrial lighting applications. DOE 2014 study, energy savings forecast of solid-state lighting in general illumination applications is predicted that LED lighting will represent 84% of all lighting sales by 2030, resulting in an annual primary energy savings of 3.0 quadrillion British thermal units (quads). Increasing acceptance of LED lighting, across various lighting applications is one of the primary factors, which is likely to propel the growth of the LED lighting market.

\$70B by 2023 CAGR 12.6%

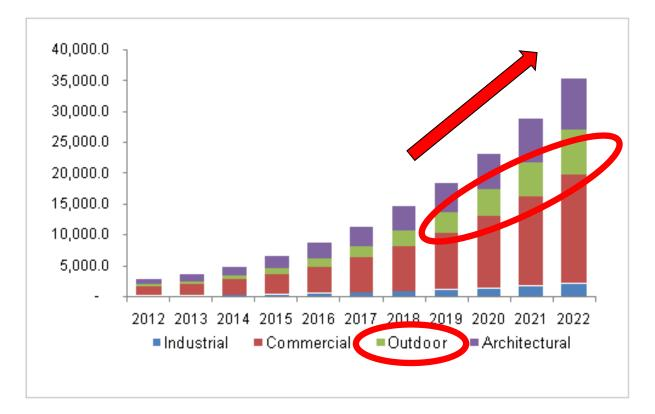
84% all lighting sales by 2030



LED Replacement Trends

LEDS exponential market penetration

North America industrial and commercial LED lighting market share, 2012 - 2022 (USD Million)



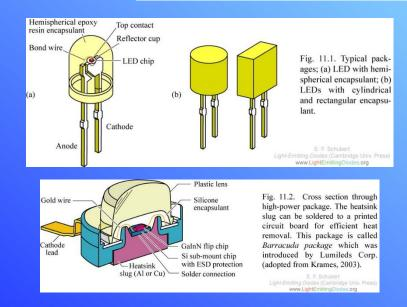
https://www.grandviewresearch.com/industryanalysis/industrial-commercial-led-lighting-market



LED are actually very small



http://www.qianshenglight.com/ html_news/The-prices-of-LEDlight-bulb-continue-to-declinein-2017-and-2018-13.html




LEDS themselves are Super Small



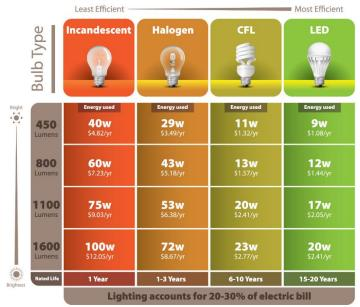
https://www.greenbiz.com/blog/2014/ 01/30/5-trends-watch-commerciallighting

E.F. Schubert, "Light Emitting Diodes"



Energy Savings w/ LEDs





Estimated energy cost per year is based on 3 hours of use per day at 11 cents per kWh in an average single family home according to the Dept. of Energy

http://emmas.me/halogen-vs-led-light-bulbs/led-savings-programanthology-lighting-lighting-awesome-halogen-vs-led-light-bulbs-orbulb-comparison-chart-21-compare-incandescent-halogenfluorescent-and-led-light-bulbs/

LEDs vs. High-Pressure Sodium (HPS) Lamps					
Fixture Type	Wattage	Lifespan		Energy Use (24 hrs/day)	Annual Cost (maintenance + electricity)
		Hrs	Yrs	Annual	@ \$0.11/kWh
HPS	191 W	24,000	2.7	1,674 kWh	\$195
LED	78 W	50,000	5.7	683 kWh	\$75

SOURCE: "Demonstration Assessment of Light-Emitting Diode (LED) Area Lights for a Commercial Garage" (U.S. Dept. of Energy, Nov. 2008)

Comparing Light Bulbs	Ų			
Bulb type	CONVENTIONAL INCANDESCENT	HALOGEN INCANDESCENT	COMPACT FLUORESCENT (CFL)	LIGHT-EMITTING DIODE (LED)
Wattage	60W	43W	15W	12W
Purchase price*	N/A	\$1.25	\$5.50	\$14.75
Energy reduction**	N/A	-25%	-75%	-80%
Annual energy cost***	\$4.80	\$3.50	\$1.20	\$1.00
Expected service life	1,000 hrs.	1,000 - 3,000 hrs.	10,000 hrs.	25,000
* Average price per bulb gueted on websites of big her home improvement centers				

*Average price per bulb quoted on websites of big-box home-improvement centers

**Compared to 60W conventional incandescent bulb, according to energy.gov

***Based on 2 hours of use per day/electricity rate of 11 cents/kilowatt hr.

https://www.mcknights.com/marketplace/comparing-energyefficient-light-bulbs-with-old-tech-lamps/article/627627/



https://www.home dit.com/thecharacteristics-ofenergy-efficientlight-bulbs/

https://ees2001.wordpress.com/2012/03/11/lighting-comparison-between-hps-high-pressure-sodium-and-led-equivalent/



Street Lamps

HPS*

LED



City of Atlanta - Recent roadway LED conversion

Beckwith St. near Vine St.

*HPS: High-Pressure Sodium Lighting

The movement to switch to LED lighting is sweeping the nation. Literally. From cities in California to Rhode Island, from an island off the coast of Maine to a Florida sports complex, and street lights in Minnesota to New Mexico! Why?

- Huge savings on energy costs
- Significant reduction in energy usage
- These bulbs last 4 5 times longer than conventional bulbs thereby reducing maintenance costs.

http://www.consumerenergysolutions.com/who-is-upgrading-to-led-lighting-now/



Environmental (Carbon)

LED Bulbs Reduced 570 Million Tons Of Carbon Emissions In 2017

BY BRIAN SPAEN

UPDATED 6 MONTHS AGO

LED light bulbs have seen plenty of growth in recent years with the many advantages it has over traditional lighting. Costs have come down drastically and the technology has provided more options for consumers. That's also paid off in terms of eliminating our carbon footprint, with emissions coming down by over half a billion tons in 2017.

IHS Markit, a London-based company that analyzes information and provides solutions for corporations, **released a study** that shows 570 million tons of carbon dioxide emissions were reduced thanks to the use of LED bulbs. This is an amount similar to shutting down 162 coal-fired power plants around the world. Considering LED bulbs generate just as much light, how does this all work?

Less power is needed to keep these bulbs lit up. Specifically, they use 40 percent less power than fluorescent light bulbs and double that amount for incandescent lights. Instead of looking toward wattage, a better measurement for LEDs is lumens. To achieve a bright level of 2,600 lumens, incandescent bulbs would need **150 watts** while LEDs only require between 25 to 28 watts. https://www.greenmatter s.com/home/2018/01/02 /1cHDXb/led-bulbscarbon-emissions-2017



Environmental (Light Pollution)

LEDs can be focused downward, thereby "protecting the night sky"

"Why did FortisAlberta introduce an LED Conversion Streetlight Option?

FortisAlberta strives to meet the needs of its customers and in response to customer requests, the conversion option was introduced. The company is committed to improving the energy efficiency of its infrastructure, while controlling costs for our customers. We aim to be forward thinking to anticipate trends to better serve our customers."

Lighting pollution will be a major issue

Lighting pollution has been an issue in the industry for decades, but expect clients and regulators to take it super seriously in 2018, driven by increased awareness and concerns that the low price and cooler colour temperatures of LEDs are causing more lighting pollution more than high pressure sodium ever did.

Some assert otherwise

http://luxreview.com/article/2017/12/10-big-lighting-trends-for-2018

PDL Toledo-LED (Berger)





AC versus DC

Today our electricity is still predominantly powered by alternating current, but computers, <u>LEDs</u>, <u>solar cells</u> and <u>electric vehicles all</u> <u>run on DC power</u>. And methods are now available for converting direct current to higher and lower voltages. Since direct current is more stable, companies are finding ways of using high voltage direct current (HVDC) to transport electricity long distances with <u>https://www.energy.gov/articles/war-currents-ac-vs-dc-power</u>



The actual LEDs are very small part of bulb. AC-to-DC power electronics dominate.

https://www.energy.gov/articles/war-currents-ac-vs-dc-power

Wasted cost on AC-to-DC conversion. Larger solid waste disposal issues.



Marriage of LEDs with Solar Cells

3. Solar-powered streetlights expand off-grid solutions

While it's probably difficult to justify taking existing streetlights off the grid by using solar power or other renewable sources, it makes all sorts of sense to consider this option for new apartment buildings, roadways and buildings. Manufacturers including Clear Blue and Sol Lighting are stepping up to oblige.

So far, Sol Lighting has deployed more than 60,000 systems in more than 60 countries — that's roughly 10 megawatts of capacity. <u>One example comes from Richmond, Va., where the city saved</u> more than \$600,000 in installation costs for more than 20 commercial grid-tied lights in a housing development project. (That's about half of what it would have cost to lay the wiring for grid-tied alternatives.) The systems have an estimated lifespan of 30 years, and have back-up batteries that can keep them running for up to five nights without being recharged by the sun.

"As much as we are a solar lighting business, we are also a wireless company and this is what people see first," said Dibs Tailor, president and CEO of Sol Lighting.

While no one really has sized the solar outdoor lighting market, the overall commercial outdoor lighting market is estimated at \$11 billion. "By carefully integrating cutting-edge photovoltaic, LED and battery storage technologies into high-quality outdoor lighting products, we have made solar lighting very cost-effective and even more reliable," Tailor said.

https://www.greenbiz.com/blog/2014/01/30/5-trends-watch-commercial-lighting



First Solar (Toledo-based PV)





First Solar to provide 19MW in PV modules for two projects in Netherlands

https://www.pv-tech.org/news/first-solar-to-provide-19mw-in-pv-modules-for-two-projects-in-netherlands



Final Message

Printed from THE TIMES OF INDIA

Dim-lit city streets cast shadow on road safety

TNN | Aug 28, 2018, 12.54 PM IST

TRICHY: Though most of the arterial roads in Trichy have been adequately lit by the urban local body (ULB), many road users are apprehensive of the quality and luminance of the LED lights in use. Citing safety of road users, particularly the pedestrians, a demand to enhance the luminance and efficacy of street lights in arterial and residential roads was placed by residents before the Trichy City Corporation (TCC).

With around 36,800 street lights spread across the 65 wards of the civic body, Trichy Corporation in early 2014 took up an energy conservation project by converting fluorescent tube lights (FTL) to LED lamps. While the conversion is under way, several complaints have been raised by the residents about the quality and luminance of street lights in arterial roads. Street lights need to be erected on the median strips on wider and spacious roads, but the authorities, including the civic body and highways department, have installed them only along the road sides resulting in poor visibility on the other end. This is evident in major roads including Rockins Road, VOC Road, McDonalds Road and Royals Road. "Street lights on city roads don't have the required luminance. The civic body should take steps to improve the street light mechanism at present through proper and periodic maintenance," G Kanagarajan, member, Trichy Intra-City Development Endeavours (TIDES) told TOI.

even as the civic body claims that they are committed to converting sodium vapour lamps to LED lamps of equal efficacy, the arterial roads are still left with the comparatively power-consuming sodium vapour lamps. According to Bureau of Indian Standards (BIS), the desired lamp output in residential and commercial streets has been fixed at 6 Lux (unit of luminance) and 10 Lux respectively. However, many point out that the actual Lux level on the city roads is below the desired output.

"Conversion of old sodium vapour lamps to LED lights should be expedited. Medians strips should be set up at plausible spots to enable installation of street lights for better illumination," N Manivannan, resident of Keelapudur, said. Trichy Corporation officials said that maintenance of street lights have been entrusted with a private firm under Public Private Partnership (PPP).

"We are monitoring the maintenance of street lights as complaints have surfaced about poor luminance. Through the Smart City programme, street lights in the entire city would be converted to LED in a year," a senior official with Trichy Corporation said. Even India is racing to replace streetlamps with LEDS

Don't be left behind!



Any Questions?



Prof. Paul R. Berger, Ph.D. IEEE Fellow; IEEE Distinguished Lecturer (EDS)

Ohio State University Department of Electrical and Computer Engineering Department of Physics

Mailing address: The Ohio State University Department of Electrical and Computer Engineering 205 Dreese Laboratory 2015 Neil Avenue Columbus, Ohio 43210-1272

Campus Address: 201 Caldwell Laboratory

Email: <u>pberger@ieee.org</u> URL: <u>http://www.ece.osu.edu/~berger/</u>



Backup Slides

DO NOT PRINT!

Building Integrated Solar Cells



OPV Curtain












San Francisco bus stop



German Pavilion – Milan 2015 Expo



Video: https://www.schmidhuber.de/sites/default/files/field/video/2.2_ecotec_1806_ta_e_sp_web_630.mp4



Building Integrated Solar Cells

Photovoltaic window



Source: Next Energy Technologies Inc





Solar Window

https://nextenergy.tech/



Human Eye Response

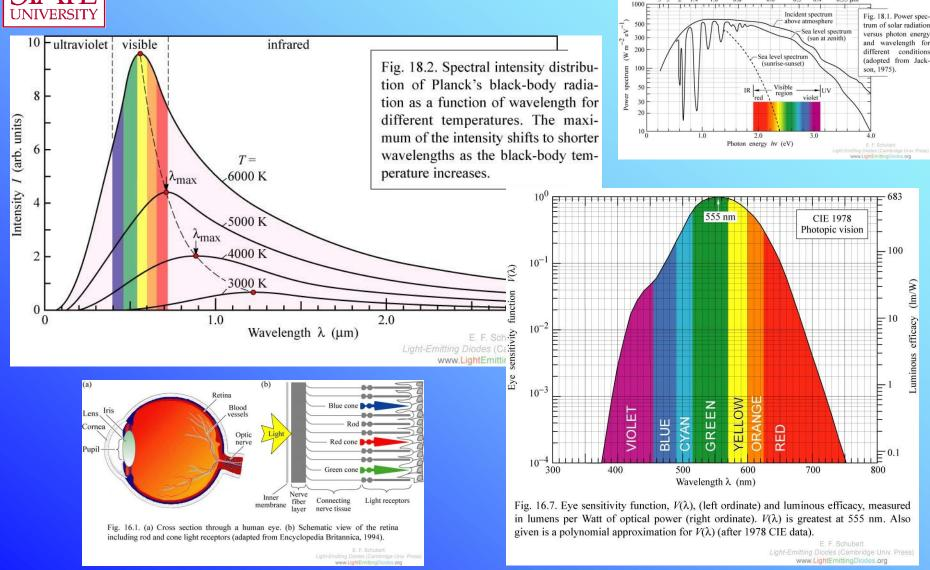
5 3 2 1.4 1.0

0.8

0.6

0.5 0.4

0.35 um



PDL Toledo-LED (Berger)



Photometric Definitions

<u>Photopic vision</u> – human vision at high ambient light levels (<u>daylight</u>), primarily mediated by cones (color) near center of retina when pupil is **not** dilated

<u>Scotopic vision</u> – human vision at low ambient light levels (<u>night</u>) primarily mediated by rods (black/white) near periphery of retina when pupil is dilated.

Luminous Intensity – represents the **light intensity** perceived by the human eye from a light source. International System of Units (SI unit) is the <u>candela (cd)</u> – a monochromatic light source emitting an optical power of (1/683) Watt at 555 nm into a solid angle of 1 steradian (sr) has a luminous intensity of 1 candela (based upon one standardized candle, i.e. a plumber's candle).

Luminous Flux – represents the <u>light power</u> perceived by the human eye from a light source. International System of Units (SI unit) is the <u>lumen (Im)</u> – a monochromatic light source emitting an optical power of (1/683) Watt at 555 nm has a luminous flux of 1 lumen.

1 candela = <u>1 cd</u> = 1 lumen per steradian = <u>1 cd/sr</u>

Isotropically emitting light source of luminous intensity of <u>1 cd</u> has a \rightarrow luminous flux of <u>4 π lm</u> = <u>12.57 lm</u>



Photometric Definitions

Eye sensitivity function $V(\lambda)$ – conversion between radiometric and photometric units is provided by eye sensitivity function.

Luminance – ratio of the luminous intensity emitted in a certain direction (measured in cd) divided by the projected source in that direction (measured in cm²).

<u>Illuminance</u> –luminous flux incident per unit area (measured in lux).




Figure-of-merit	Explanation Unit	Unit
Luminous Efficacy	Luminous flux per optical unit power	lm/W
Luminous Efficiency	Luminous flux per input electrical unit power	lm/W
Luminous intensity Efficiency	Luminous flux per sr per input electrical power	cd/W
Luminance	Luminous flux per sr per chip unit area	cd/cm^2
Power efficiency	Optical output power per unit input electrical unit power	%
Internal quantum efficiency	Photons emitted in active region per unit electron injected	%
External quantum efficiency	Photons emitted from LED per electron injected	%
Extraction efficiency	Escape probability of photons emitted in active region	%



Photometric Fun Facts

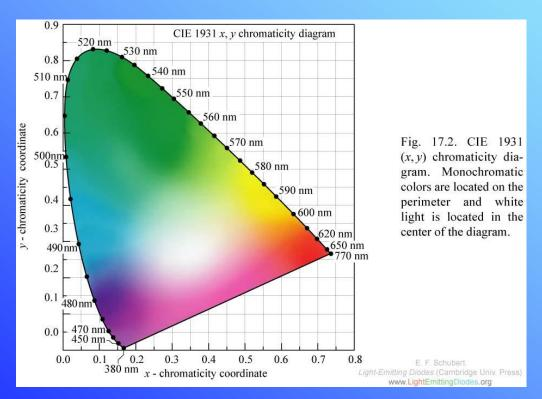
Color	Wavelength
Ultraviolet	< 390 nm
Violet	390 - 455 nm
Blue	455 - 490 nm
Cyan	490 - 515 nm
Green	515 - 570 nm
Yellow	570 - 600 nm
Amber	590 - 600 nm
Orange	600 - 625 nm
Red	625 - 720 nm
Infrared	> 720 nm

Light Source	Luminous Efficiency
Edison's first light bulb	1.4 lm/W
Tungsten filament light bulbs	15 - 20 lm/W
Quartz halogen light bulbs	20 - 25 lm/W
Fluorescent light bulbs and compact bulbs	50 - 80 lm/W
Mercury vapor light bulbs	50 - 60 lm/W
Metal halide light bulbs	80 - 125 lm/W
High-pressure sodium vapor light bulbs	100 - 140 lm/W

Illumination condition	Illuminance
Full moon	1 lux
Street lighting	10 lux
Home lighting	20 - 300 lux
Office desk lighting	100 - 1000 lux
Surgery lighting	10,000 lux
Direct lighting	100,000 lux



Chromaticity



Color Perception

The properties of color which are inherently distinguishable by the human eye are hue, saturation, and brightness. While we know that the spectral colors can be one-to-one correlated with light wavelength, the perception of light with multiple wavelengths is more complicated.

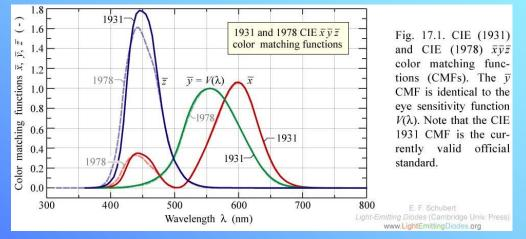
It is found that many different combinations of light wavelengths can produce the same perception of color. This can be put in perspective with the CIE chromaticity diagram.

The white at the central achromatic point can also be achieved with many different mixtures of light, e.g. with complementary colors. If you have two illuminating sources which appear to be equally white, they could be obtained by adding two distinctly different combinations of colors. This implies that if you used them to illuminate a colored object which selectively absorbs certain colors, that object might look very different when viewed with the two different "white" lights.

Source: hyperphysics.phy-astr.gsu.edu



What are the CIE coordinates of the OLED?



- Use the X, Y, Z photopic response curves (above).
- Multiply the OLED spectrum with each of the X, Y, and Z curves
- Add all the values in each column to obtain three numbers x, y, z, respectively.
- The (x, y) CIE coordinates are then given by x = x / (x+y+z), y = y / (x+y+z). Plot the (x, y) coordinates on the CIE plot contained in CIE chromaticity diagram.pdf.



Color Purity

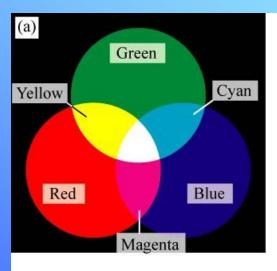




Fig. 19.1. (a) Schematic of additive color mixing of three primary colors. (b) Additive color mixing using LEDs.

E. F. Schubert Light-Emitting Diodes (Cambridge Univ. Press) www.LightEmittingDiodes.org




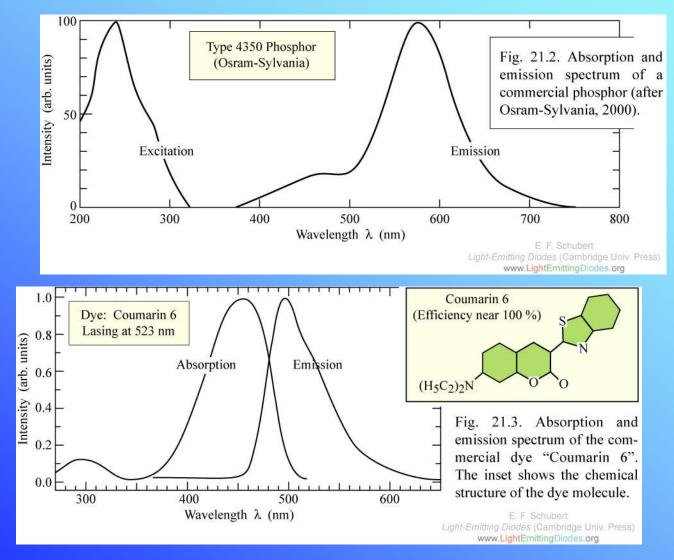


Fig. 19.3. Artwork entitled "Fleurs dans un vase" illuminatd with (a) high-CRI source and (b) low-CRI source (Auguste Renoir, French impressionist, 1841–1919).

E. F. Schubert Light-Emitting Diodes (Cambridge Univ. Press) www.LightEmittingDiodes.org



Downconversion via Phosphor





Downconversion via Phosphor II

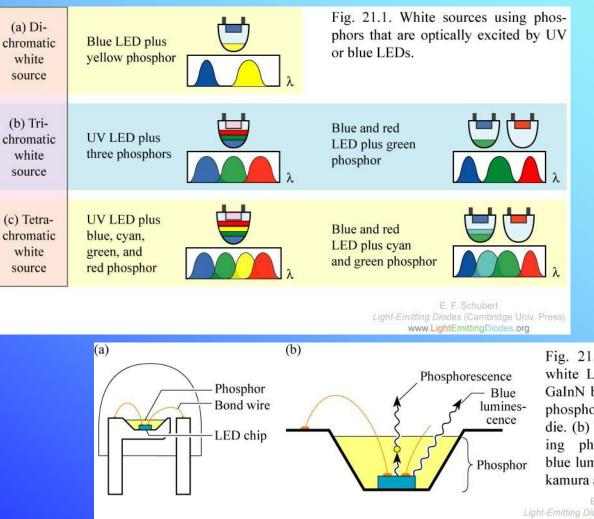
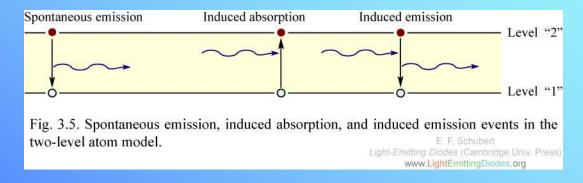


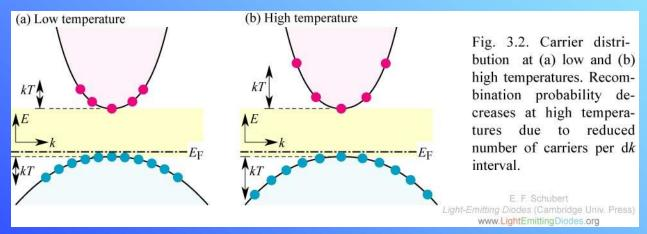
Fig. 21.7. (a) Structure of white LED consisting of a GaInN blue LED chip and a phosphor encapsulating the die. (b) Wavelength-converting phosphorescence and blue luminescence (after Nakamura and Fasol, 1997).

E. F. Schubert Light-Emitting Diodes (Cambridge Univ. Press www.LightEmittingDiodes.org



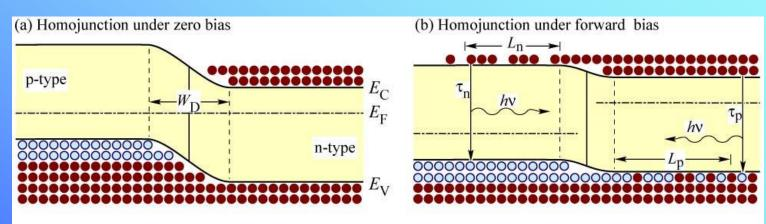
Basic Operation







Basic LED Operation



(c) Heterojunction under forward bias

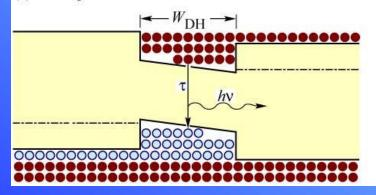


Fig. 4.6. P-n homojunction under (a) zero and (b) forward bias. (c) P-n heterojunction under forward bias. In homojunctions, carriers diffuse, on average, over the diffusion lengths L_n and L_p before recombining. In heterojunctions, carriers are confined by the heterojunction barriers.

E. F. Schubert Light-Emitting Diodes (Cambridge Univ. Press) www.LightEmittingDiodes.org



Color Tuning via Bandgap

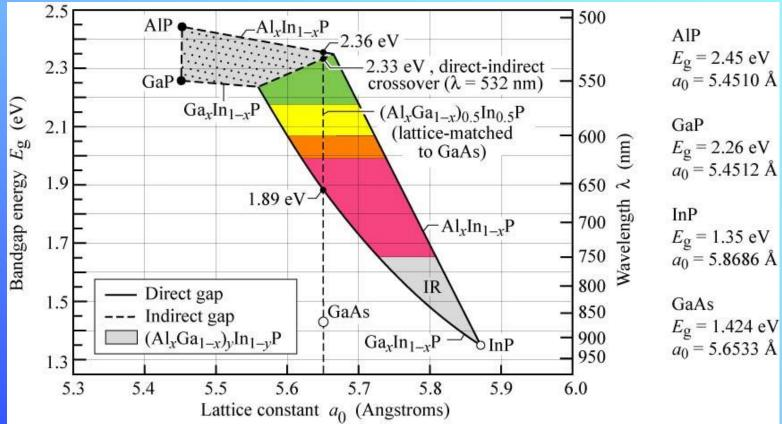
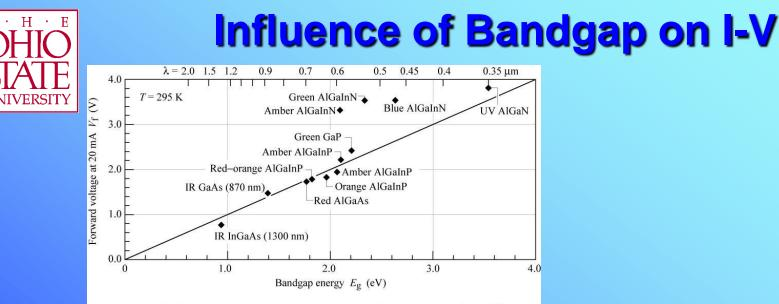
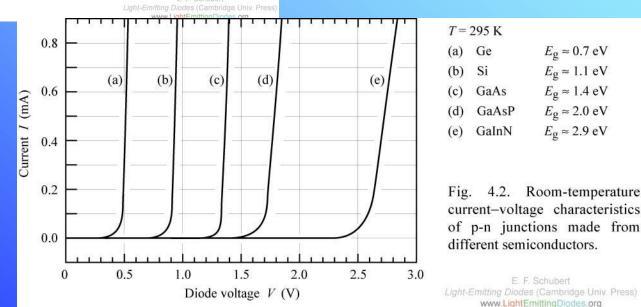


Fig. 12.9. Bandgap energy and corresponding wavelength versus lattice constant of $(Al_xGa_{1-x})_yIn_{1-y}P$ at 300 K. The dashed vertical line shows $(Al_xGa_{1-x})_{0.5}In_{0.5}P$ lattice matched to GaAs (adopted from Chen *et al.*, 1997).

E. F. Schubert Light-Emitting Diodes (Cambridge Univ. Press) www.LightEmittingDiodes.org







Η .



(a)

 $\Delta E_{\rm C}$

 $\Delta E_{\rm V}$

*

Quantum Wells

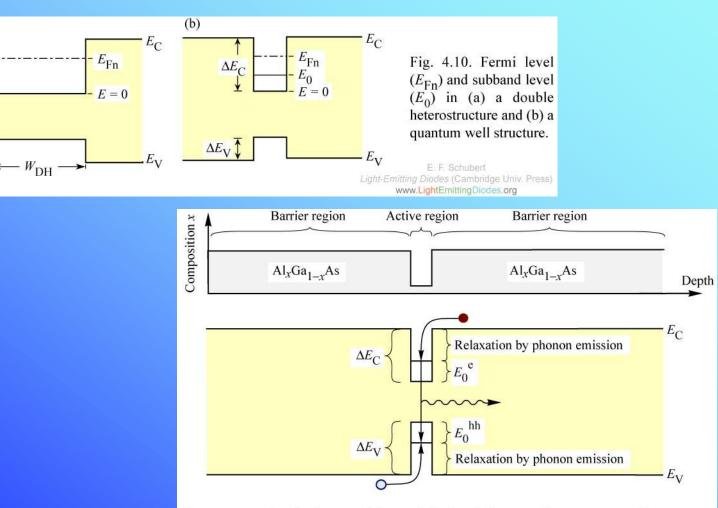
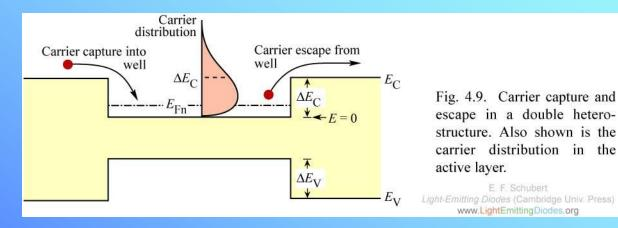


Fig. 4.13. (a) Chemical composition and (b) band diagram of a quantum well structure, illustrating the energy loss of carriers as they are captured into the quantum well.


E. F. Schubert Light-Emitting Diodes (Cambridge Univ. Press www.LightEmittingDiodes.org

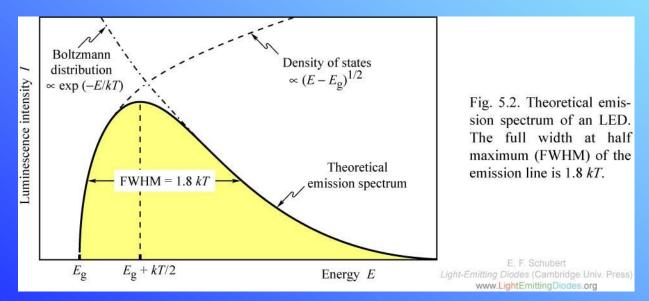


Linewidth



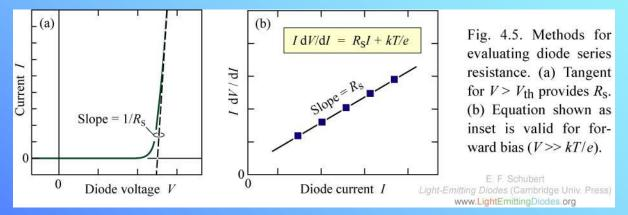
Maximum intensity occurs at: E = Eg + 1/2 kT

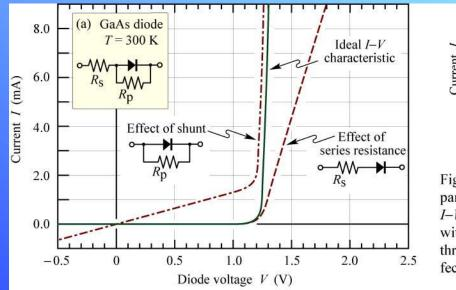






Non-Ideal Operation





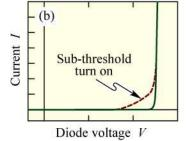



Fig. 4.4. (a) Effect of series and parallel resistance (shunt) on I-V characteristic. (b) I-V with with clearly discernable sub-threshold turn-on caused by defects or surface states.

E. F. Schubert Light-Emitting Diodes (Cambridge Univ. Press) www.LightEmittingDiodes.org





Lambertian Emission

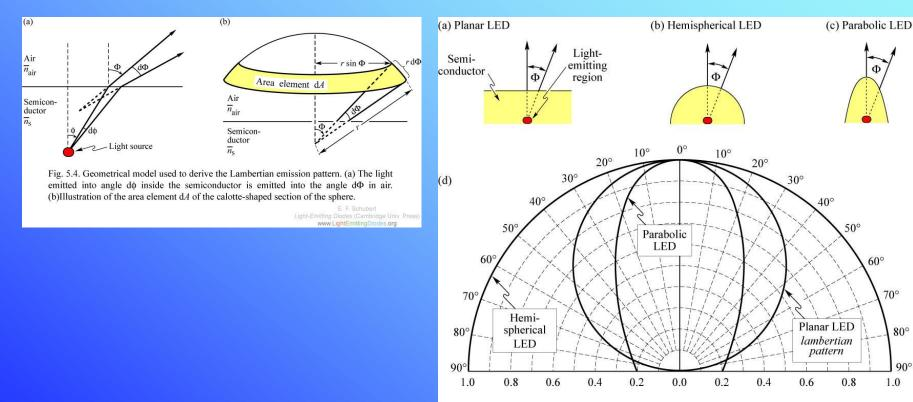


Fig. 5.5. Light-emitting diodes with (a) planar, (b) hemispherical, and (c) parabolic surfaces. (d) Far-field patterns of the different types of LEDs. At an angle of $\Phi = 60^{\circ}$, the lambertian emission pattern decreases to 50 % of its maximum value occurring at $\Phi = 0^{\circ}$. The three emission patterns are normalized to unity intensity at $\Phi = 0^{\circ}$.

E. F. Schubert www.LightEmittingDiodes.org

70°

80°

90°

1.0

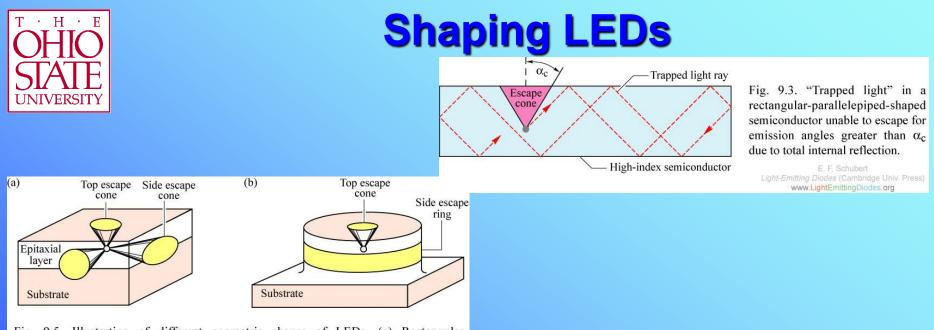
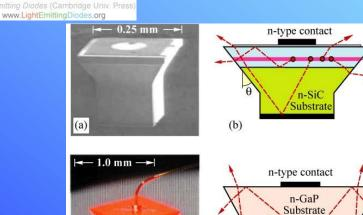


Fig. 9.5. Illustration of different geometric shapes of LEDs. (a) Rectangular parallelepipedal LED die with a total of six escape cones. (b) Cylindrical LED die with a top escape cone and a side escape ring.



(c)

(d)

Fig. 9.6. Die-shaped devices: (a) Blue GaInN emitter on SiC substrate with trade name "Aton". (b) Schematic ray traces illustrating enhanced light extraction. (c) Micrograph of truncated inverted pyramid (TIP) AlGaInP/GaP LED. (d) Schematic diagram illustrating enhanced extraction (after Osram, 2001; Krames *et al.*, 1999).

E. F. Schubert Light-Emitting Diodes (Cambridge Univ. Press www.LightEmittingDiodes.org

PDL Toledo-LED (Berger)

Aug. 29, 2018

GaInN ac-

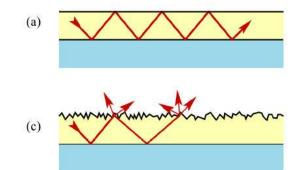
tive region

AlGaInP active region

p-type GaP



Texturing LEDs



(b)

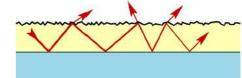


Fig. 9.10. Schematic illustration of waveguide with (a) no surface texture, (b) weak surface texture, and (c) strong surface texture, resulting in specular reflection, mixed reflection and scattering, and strong scattering, respectively.




Fig. 9.8. Scanning electron micrograph of strongly textured GaN surface (after Haerle, 2004).

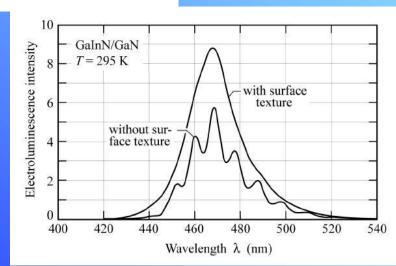
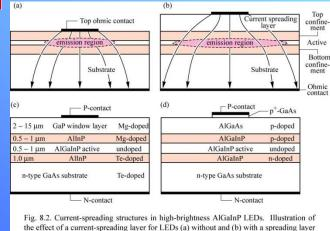


Fig. 9.9. Emission spectrum of GaInN blue LED with and without surface texture. The spectrum exhibits Fabry-Perot interference fringes for the device with a smooth surface (after Haerle, 2004).



Current Spreading/Transparent Subs



on the light extraction efficiency. (c) GaP current-spreading structure (Fletcher *et al.*, 1991a, 1991b). (d) AlGaAs currect-spreading structure (Sugawara *et al.*, 1992a, 1992b). (a) AS LED



(b) TS LED



Fig. 9.11. (a) Amber AlGaInP LED with a GaP window layer and absorbing GaAs substrate (AS). (b) Amber AlGaInP LED with a GaP window layer and a transparent GaP substrate (TS) fabricated by wafer bonding. Conductive Ag-loaded die-attach epoxy can be seen at bottom (after Kish and Fletcher, 1997).

E. F. Schubert Light-Emitting Diodes (Cambridge Univ. Press www.LightEmittingDiodes.org

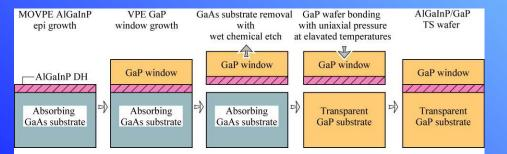


Fig. 9.9. Schematic fabrication process for wafer-bonded transparent substrate (TS) AlGalnP/GaP LEDs. After the selective removal of the original GaAs substrate, elevated temperature and uniaxial pressure are applied, resulting in the formation of a single TS LED wafer (adopted from Kish *et al.*, 1994).

E. F. Schubert Light-Emitting Diodes (Cambridge Univ. Press) www.LightEmittingDiodes.org

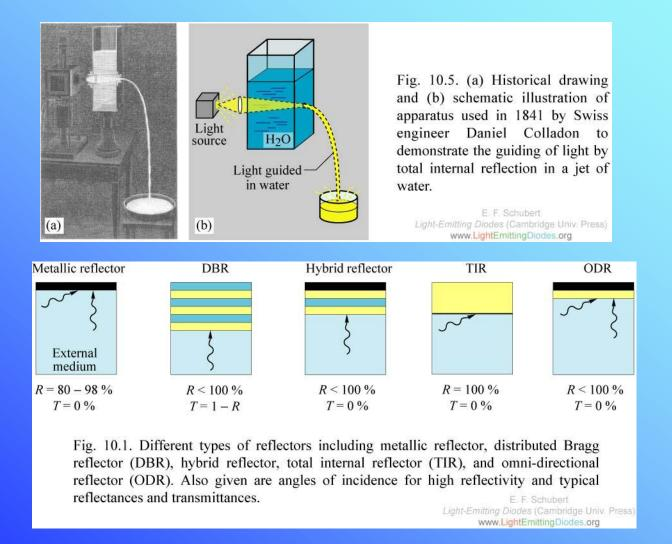
www.LightEmittingDiodes.org

Transparent Substrate (TS) is 1.5-3.0× higher external efficiency

PDL Toledo-LED (Berger)

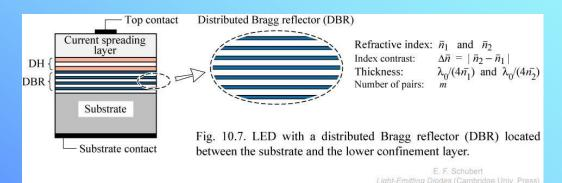


Reflectors





Distributed Bragg Reflectors (DBR)



100

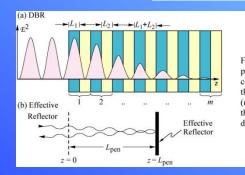
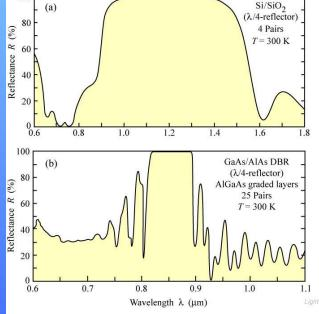


Fig. 10.9. Illustration of the DBR penetration depth. (a) DBR consisting of two materials with thickness L_1 and L_2 . (b) Ideal (metallic) re-flector displaced from the DBR sur-face by the penetration depth.

E. F. Schubert ht-Emitting Diodes (Cambridge Univ. Press) www.LightEmittingDiodes.org

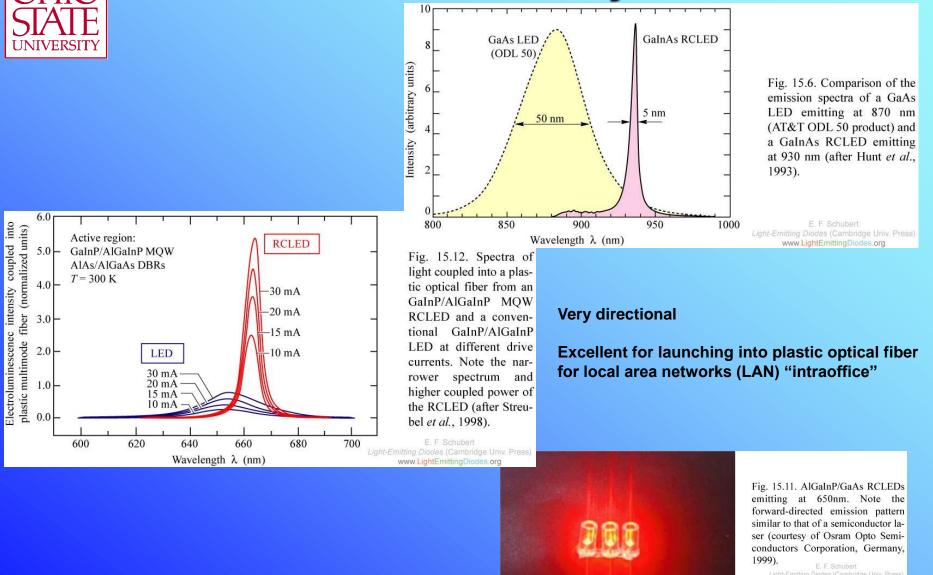


www.LightEmittingDiodes.org

Fig. 10.8. Reflectance of distributed Bragg two reflectors (DBRs) versus wavelength. (a) Four-pair Si/SiO2 reflector with high index contrast. (b) 25-pair AlAs/GaAs reflector. The high-index-contrast DBR only needs four pairs to attain high reflectivity. Note that the stop band of the high-index-contrast DBR is wider compared with the low-contrast DBR.



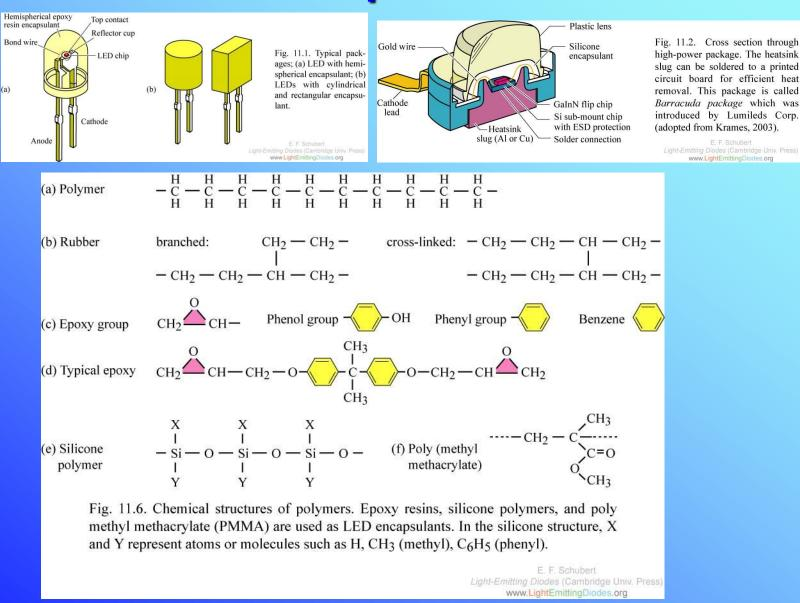
Resonant Cavity LEDs



Aug. 29, 2018

www.LightEmittingDiodes.org

Encapsulation



Η

VERSIT

E